




# Colby School District

Date: Monday, September 27, 2010

> 2010 Budget and Annual Meeting Report

Time: 8:00 PM High School Theater



Colby School District PO Box 139 Colby, WI 54421

Phone: 715-223-2301 Fax: 715-223-4539

Website: www.colby.k12.wi.us

# TABLE OF CONTENTS

WELCOME	3
2010-11 Snapshot of the School District of Colby	4
Mission Statement	6
Annual Meeting Agenda - 2010	7
Annual Meeting Minutes - 2009	8
Explanation of Budget	10
Balance Sheet	12
Proposed Tax Levy	12
General Fund 10 Revenues	13
General Fund 10 Expenditures	14
Special Project Fund 27	15
Debt Service Funds 38, 39	15
Capital Projects Funds 41, 48, 49	15
Food Service Fund 50	15
Community Service Fund 80	15
Budgeted Revenue	16
Budgeted Expenditures	17
District Growth	
Debt Service Schedule	19
District Improvements As A Result of Referendum Approval	20

### WELCOME TO THE ANNUAL MEETING

This meeting provides an important opportunity for residents of the School District of Colby to focus on the needs of the district, the achievements of our students, and the future of the district. Community involvement in local educational issues has been, and continues to be, the cornerstone of public education in the United States. While the Federal & State Governments have a significant impact through laws/rules



and funding, it remains the responsibility of local citizens to assure that their children receive the best possible education. Local communities and residents do this through the election of their Board of Education and involvement in their local schools.

The Board of Education is charged with the responsibility for compliance with all state and federal legal mandates as well as maintaining sound educational quality in the programs provided the children of the district. The Board is also charged with setting the local tax levy within the parameters established by the State.

The Colby School District, like most Wisconsin schools, continues to contend with the problems created between revenue caps and reduced property tax revenue pitted against increases in the annual costs of operations (employees' salaries/benefits, district insurances, escalating costs for energy and fuel, transportation, legislated mandates, maintenance, etc.). There is no easy "fix". It is only through active, effective communication and community involvement that we can address these challenges together. The children of this district need your active involvement in order to provide them the best education possible while acknowledging the difficulties presented by a tough economy and limited taxation.

The District continues to offer the best education within the resources our state and community can provide. I am proud to be a portion of this learning community. It is in the context of our District's stated mission of L\*E\*A\*R\*N\*I\*N\*G\* that the School District of Colby proposes its 2010-11 budget to this Annual Meeting of Electors.

Sincerely,

Steven Kolden Superintendent



### 2010-11 SNAPSHOT OF THE SCHOOL DISTRICT OF COLBY

# **Colby School District Board of Education**

Dennis Engel, President Donna Krueger, Vice-President Ed Haas, Clerk Rick Weber, Treasurer Cheryl Ploeckelman Bill Tesmer

## **Board of Education Committees**

<u>Policy and Curriculum</u> Bill Tesmer, Chair Cheryl Ploeckelman Eric Elmhorst

#### Facilities and Transportation

Rick Weber, Chair Donna Krueger Bill Tesmer

### Personnel Committee

Dennis Engel, Chair Rick Weber Ed Haas

#### Financial Affairs

Donna Krueger, Chair Eric Elmhorst Rick Weber

# **Colby School District Administration**

Steven Kolden, Superintendent Jeff Sauer, High School Principal Jim Hagen, Middle School Principal Lea Fildes, Elementary Principal Samantha Penry, Director of Special Ed.



Enrollment (September, 2010	))
Little Stars	119
Colby Elementary	342
Colby Middle School	253
Colby High School	290
Total	1003
51% qualify for free/reduced	lunches

#### Full & Part-Time Staff

Teachers	84
Administrators	5
Supervisors	2
Counselors	3
Librarians	1
Fiscal/Secretaries	9
Aides	20
Food Service	13
Custodians	9

#### Number of Schools: Four

[Little Stars PreSchool; Colby Elementary School; Colby Middle School; Colby High School]

#### Facilities:

- Colby Elementary School
   202 W. Dolf Street(44,275 Sq. Ft.)
- ♦ Colby Middle School 703 N. 2<sup>nd</sup> Street(56,320 Sq. Ft.)
- Colby High School
   705 N. 2<sup>nd</sup> Street (70,137 Sq. Ft.)
- Little Stars PreSchool
   705 N. 2n Street (6,720 Sq. Ft.)
- Colby District Education Center
   505 W. Spence Street (6,800 Sq. Ft.)

### **Revenue Cap Limits**

In 1993, the Wisconsin Legislature passed a revenue controls law to control school costs and reduce property taxes. To accomplish these purposes, the amount of revenue that districts were allowed to raise from one year to the next was capped. Districts are allowed to increase per pupil expenditures by a specified amount annually to account for inflation. The revenue controls were slated to last for a five-year period; however, significant changes were made in the 1995-1997 biennial budget when the controls were made permanent, and the State of Wisconsin committed to fund two-thirds of the total costs of public education statewide.

The revenue controls law treats all children as though they cost the same to educate, when in reality many children require significantly more services (and resources) than others. They assume that there is a one-to-one relationship between school district costs and enrollment, which makes it difficult for districts with declining enrollment to maintain programs. For example, when students leave a district, revenue is reduced even though fixed costs (such as heating, transportation, and maintenance) remain the same. In fact, many fixed costs, such as those related to heating and transportation, are increasing dramatically. Declining revenues in combination with increasing costs produce budget shortfalls, which have forced the School District to close schools, reduce staff and decrease programs and services to students in the past five years.

### **Curriculum, Instruction & Assessment**

Teachers and administrators in the School District of Colby have undertaken an enthusiastic plan to document all curricula offered by the District in accordance with the provisions of the ESEA (Elementary and Secondary Education Act) Plan, which is updated annually. This Plan includes six major elements addressing:

- Implementing Effective Instructional Technology
- Documenting Curricular Effectiveness
- Accelerating Students with Low Achievement Scores
- Maintaining Safe and Drug-Free Schools
- Providing Supplemental Services to Assist Families in Overcoming the Effects of Poverty
- Planning Effective Professional Development.

One measure of the progress of our students district-wide can be gained from students' performance on the Wisconsin Knowledge and Concepts Examinations. These tests are administered statewide in reading, language arts, writing, mathematics, science and social studies in grades 4, 8, and 10. Students in grades 3,5,6, and 7 are assessed in reading and mathematics. All the data from these examinations can be found in the WINSS section of the Department of Public Instruction's website: http://dpi.wi.gov.

#### Colby Students' Performance on State Assessments – November 2009 Percent Scoring "Proficient" or "Advanced"

Test	Gr.3	Gr. 4	<b>Gr. 8</b>	Gr. 10
Reading	<u>93</u>	<u>91</u>	<u>91</u>	65
Lang. Arts	NA	<u>77</u>	<u>73</u>	65
Math	<u>84</u>	<u>81</u>	<u>84</u>	<u>72</u>
Science	NA	<u>88</u>	<u>87</u>	<u>71</u>
Soc. St.	NA	<u>94</u>	<u>91</u>	<u>76</u>

Underlined Figures Represent At or Above State Average



Another testing measure may be scores on the American College Testing Service (ACT) examinations. Almost half the students at Colby High School are administered the ACT, a test where Wisconsin students annually log among the highest average scores in the nation. The Colby High School trends indicate definite progress on each ACT test over the past five years.

	<b>Five-Year Trends – Average ACT Scores</b>				
	English	Mathematics	Reading	Science	Composite
<b>Grad Year</b>	CHS /State	CHS /State	CHS /State	CHS /State	CHS /State
2006	21.0/21.5	21.8/22.0	22.6/22.4	22.5/22.2	22.2/22.2
2007	21.6/21.6	21.6/22.2	23.4/22.4	22.5/22.4	22.5/22.3
2008	20.9/21.7	21.7/22.3	22.6/22.6	22.0/22.3	21.9/22.3
2009	21.1/21.7	20.5/22.2	22.4/22.6	21.1/22.3	21.3/22.3
2010	21.6/21.5	21.0/22.0	22.2/22.3	21.6/22.2	21.8/22.1

The mission of the School District of Colby is L\*E\*A\*R\*N\*I\*N\*G So that students:

Develop \_\_\_\_\_\_ iteracy and communication skills for lifelong personal growth.

xpress care for the community as productive local, state, national and world citizens.

ctively collaborate with others toward common goals.

C ealize the joy and power of creative expression.

virture tolerance and appreciation of diversity in being fairminded toward other persons and cultures.

Exhibit

ntegrity in all personal and interpersonal decisions.

Synthesize

ew knowledge and data and utilize technologies for effective problem-solving.

Jenerate personal commitment for service to ideals and other people.

AGENDA

#### SCHOOL DISTRICT OF COLBY ANNUAL MEETING

#### Monday, September 27, 2010 – 8:00 PM Colby High School Theater

#### AGENDA

- 1. Call to Order & Introductions Mr. Dennis Engel, President, Board of Education
- 2. Appointment of Recording Secretary
- 3. Election of Chairperson
- 4. **Reading of Minutes of September 28, 2009 Annual Meeting** [Reading of Minutes can be waived upon passage of a motion to that effect. *A motion is needed to waive the reading of the minutes and accept the Minutes of the September 28, 2009 Annual Meeting as presented.*]
- 5. **Report of the President of the Board**
- 6. **2009-2010 Treasurer's Report** Mr. Rick Weber, Treasurer, Board of Education [A motion is needed to accept the Treasurer's Report as presented.]
- 7. Hearing of the Proposed 2010-2011 Budget/Projected Tax Levy Mr. Rick Weber, Treasurer, Board of Education
- 8. **Resolution A -- Adoption of the Tax Levy:** In accordance with Wisconsin Statute 120.12 (3) it is resolved that the Board of Education of the School District of Colby adopt a tax levy for the 2010-2011 school year in the amount of \$2,339,360 which calls for a tax levy mill rate of 7.64 mills (\$7.64 per \$1000 of equalized property value). [A motion is needed to adopt this projected tax levy, understanding that "On or before, November 1 the school board shall determine the amount necessary to be raised to operate and maintain the schools of the school district if the annual meeting has not voted a tax sufficient for such purposes for the school year." Wisconsin Statute 120.12(3) (a)]
- 9. Resolution B Set Salary of School Board Members: It is resolved that the salary for School District of Colby Board of Education members be set at \$-- per meeting per member and that the President, Vice-President, Clerk and Treasurer will receive an additional \$--- per year. [Currently Board members earn \$50 per meeting and the President, Clerk, and Treasurer receive an additional \$100 per year. A motion is needed to establish the salaries of the Board.]
- 10. **Resolution C Reimburse Board Members' Expenses:** It is resolved that the School District of Colby Electors authorize the payment of actual and necessary expenses of a school board member when traveling in and out of the district in the performance of duties in accordance with district policies. *[A motion is needed to reimburse board members' travel expenses.]*
- 11. Resolution D Provide Insurance Coverage for Pupils: In accordance with Wisconsin Statute 120.13 (2) (a) it is resolved that the Board of Education provide accident insurance covering pupils in the school district. [A motion is needed to provide for this insurance.]
- 12. **Resolution E Dispose of Surplus Property:** It is resolved that the School District of Colby is authorized to sell or lease used and/or surplus property, equipment, furniture or supplies no longer needed for school purposes. [A motion is needed to authorize the lease or sale of surplus property, equipment and materials.]
- 13. **Resolution L Establish the Date and Time for Next Year's Annual Meeting:** It is resolved that the School District of Colby hold its next Annual Meeting on September 26, 2011. [A motion is needed to set the date of next year's Annual Meeting.]
- 14. Other Business
- 15. Adjournment

### BUDGET HEARING AND ANNUAL MEETING OF THE SCHOOL DISTRICT OF COLBY

### September 28, 2009

The Annual Meeting was called to order by Dennis Engel, President, Board of Education, at 8:00 p.m. on September 28, 2009. Present were seven board members, 5 district staff and 1 citizen. Mr. Engel introduced the Board members and appointed Christine Thieme as recording secretary.

Motion by Rick Weber to nominate Dennis Engel as chairperson of the annual meeting. Rick Weber moved, seconded by Don Newman to close nominations and cast a unanimous ballot for Mr. Engel. Voice vote – motion carried.

Motion by Rick Weber, seconded by Bill Tesmer, to waive the reading of the minutes of the September 29, 2008 Annual Meeting and approve them as presented. Voice vote - motion carried.

Mr. Engel reported that with the passing of the referendum the district has paid the Unfunded Retirement Liability, with monies that are saved going to operation of the district schools. The renovations to the HVAC systems, the roofs and the science room are completed. Again monies saved will be used for the education of students.

Mr. Oehmichen read the Treasurer's Report for 2008-2009 including the balance sheet, General Fund revenues of \$10,326,982.64 and expenditures of \$10,312,036.09. Motion by Cheryl Ploeckelman, seconded by Rick Weber to accept the Treasurer's Report as presented. Voice vote - motion carried

Mr. Oehmichen continued with the proposed budget for 2009-2010 calling for estimated revenues of \$10,338,216.00 and estimated expenditures of \$11,092,523.00. The State Revenue Limit allows for a proposed tax levy of \$2,313,934.00. Motion by Mr. Weber, seconded by Donna Krueger to approve the proposed tax levy. Voice vote - motion carried.

Motion by Mrs. Ploeckelman, seconded by Mr. Weber that Board of Education salaries remain the same at \$50.00 per meeting per member plus \$100.00 per year for the President, Clerk and Treasurer. Voice vote - motion carried.

Motion by Larry Oehmichen, seconded by Mr. Weber, that the School District of Colby reimburse the actual and necessary expenses of school board members when traveling in and out of district in performance of their duties in accordance with district policies. Voice vote - motion carried.

Motion by Mr. Weber, seconded by Mrs. Krueger to provide accident insurance coverage for pupils in the school district. Voice vote - motion carried.

Motion by Mrs. Ploeckelman, seconded by Mr. Tesmer to authorize the School District of Colby to sell or lease used and/or surplus property, equipment, furniture and supplies no longer needed for school purposes. Voice vote – motion carried.

Motion by Mr. Tesmer, seconded by Mrs. Krueger, to set the date of next years annual meeting on September 27, 2010, at 8:00 p.m. Voice vote - motion carried.

Motion by Mr. Weber, seconded by Mr. Oehmichen, to adjourn the meeting. Meeting adjourned at 8:17 p.m.

Christine Thieme, Reporting Secretary



# **EXPLANATION OF BUDGET**

The State of Wisconsin adopted a financial accounting system called "WUFAR" (Wisconsin Uniform Financial Accounting Requirements). Basically, "WUFAR" is divided into three separate areas: **Instruction**activities dealing directly with the interactions between teachers and students; **support** services are those services which provide administration, technical (such as guidance and library) and logistical support to facilitate and enhance instruction; and **Non-program** transactions.



### **GENERAL FUND 10**

#### **INSTRUCTION**

<u>Undifferentiated Curriculum</u> – These are the Pre-K-4 elementary curriculum area expenditures.

<u>Regular Curriculum</u> – Grades 5-12 Programs - Art, English language, foreign language, math, music, science and social science expenditures comprise this area of curriculum. Title I Reading Instruction is also included here.

<u>Vocational Curriculum</u> – This area includes costs for agriculture education, family consumer economics, technology education and education for employment programs.

<u>Physical Curriculum</u> – Included in this area of the budget are expenditures for the physical education, and health.

<u>Co-Curricular Activities</u> – This area of the budget includes expenditures for academic clubs such as Forensics and athletics.

<u>Special Needs</u> - Activities of special needs students not requiring an IEP, but receiving instruction in curriculum designed to meet their unique needs (non-special education homebound, gifted and talented).

#### **SUPPORT SERVICES**

Pupil Services - Expenditures for guidance services are included in this area.

<u>Instructional Staff Services</u> – This area includes expenditures for library media centers, athletic director, reading specialist, and staff and curriculum development

<u>General Administration</u> – Board of Education and Office of the Superintendent expenditures are included here.

<u>School Building Administration</u> – This area of the budget includes the costs of Office of Principal in all district schools.

<u>Business Administration</u> – Included in this area of the budget are costs for fiscal accounting; activities concerned with keeping the school building and sites open, comfortable and safe for use, maintaining grounds, buildings and equipment in good repair; remodeling to and construction of facilities. Also, included here are the costs of pupil transportation including regular buses and extra-curricular transportation. <u>Central Services</u> – Included in this area of the budget are the costs for telephone systems, calls and postage necessary to disseminate educational and administrative information. Added to this area are the costs of technology and wiring of buildings for networking educational resources, Internet access, technology personnel, equipment, and materials for educational technology data improvements.

<u>Insurance and Judgements</u> – Costs are included for liability, property, automobile, student accident insurance, workman's compensation insurance and unemployment insurance.

Debt Services - Included are interest costs on temporary loans for operational purposes.

<u>Other Support Services</u> – This area includes a payment to CESA for general administration and the cost of medical retirement programs.

<u>Non-Program Transactions</u> – Interfund transfers to Fund 20 Special Education are included here. Also included are tuition payments for open enrollment, HSED Programs, distance learning classes and Youth Options classes.

#### FUND 27 SPECIAL CURRICULUM

A special curriculum consists of courses and other provisions which are different from or in addition to those provided in the usual school program and are provided for exceptional pupils by specially qualified personnel. A subdivision is used to record transactions associated with special educational provisions made for the special type of pupil served. Special curriculum provides for the special needs of children who are limited as a result of physical, social, cultural, mental, or emotional conditions.

#### **DEBT SERVICE FUND 30**

This fund is used to account for principal and interest payments on all long-term indebtedness. Receipts in this fund are derived from the local tax levy. Expenditures for long-term bond and state trust fund payments are determined by payment schedules set up at the time the indebtedness was first incurred. The beginning and ending cash balance is an amount needed to meet an interest payment due in September of this year.

#### **FOOD SERVICES FUND 50**

This fund is used to record all financial transactions related to the district's breakfast and lunch programs. Receipts are derived from local payments by pupils and adults, state reimbursement and federal reimbursements. Expenditures are for salaries of cooks, fringe benefits, food and equipment used in these programs.

#### **COMMUNITY SERVICE FUND 80**

This fund is used to record transactions related to the recreation swim program and the Community Education Program. Receipts are derived from class registration, ticket sales, swim lesson fees and the local tax levy. Expenditures are for salaries of personnel needed to supervise the pool area outside of school hours and during the summer. Also, salaries for teaching and coordinating the Community Education Program and payments to STEP Workers.

# **GENERAL FUND 10**

### **BALANCE SHEET AS OF JUNE 30**

	<u>Actual 2008-2009</u>	<u>Actual 2009-2010</u>	<u>Budget 2010-2011</u>
Cash Balance	\$ 1,029,950.34	\$ 788,782.57	\$ 215,919.80
Taxes Receivable - Next Year	925,048.10	861,821.37	818,712.00
Accounts Receivable	3,835.30	1,365.17	0.00
Due From Other Funds	213,107.26	85,627.94	100,000.00
Due From Local/State Government	290,183.60	327,835.50	250,000.00
TOTAL ASSETS	\$ 2,462,124.60	\$ 2,065,432.43	\$ 1,384,631.80
District Payroll & Fringes	\$ 133,392.47	\$ 167,759.48	\$ 138,000.00
Vouchers Payable	10,874.02	11,071.15	10,000.00
TOTAL LIABILITIES	<u>\$ 144,266.49</u>	<u>\$ 178,830.63</u>	<u>\$ 148,000.00</u>
Total Equity (Fund Balance)	<u>\$ 2,317,858.11</u>	<u>\$_1,886,601.80</u>	<u>\$ 1,236,631.80</u>
TOTAL REVENUES	\$10,326,982.64	\$10,387,066.56	\$10,401,531.00
TOTAL EXPENDITURES	\$10,192,557.29	\$10,818,322.87	\$11,051,501.00

# PROPOSED PROPERTY TAX LEVY

FUND	AUDITED 2008-2009	UNAUDITED 2009-2010	BUDGET 2010-2011
GENERAL FUND	\$1,875,216.00	\$1,907,580.00	\$1,819,360.00
REFERENDUM DEBT SERVICE FUND	714,000.00	502,000.00	495,000.00
COMMUNITY SERVICE FUND	20,000.00	25,000.00	25,000.00
TOTAL SCHOOL LEVY	\$2,609,216.00	\$2,434,580.00	\$2,339,360.00
PERCENTAGE INCREASE—TOTAL LEVY FROM PRIOR YEAR		-6.69%	-3.91%

# **BUDGET ADOPTION 2010-11**

GENERAL FUND (FUND 10)	Audited 2008-2009	Unaudited 2009-10	Budget 2010-2011
Beginning Fund Balance (Account 930 000)	2,302,911.56	2,317,858.11	1,886,601.80
Ending Fund Balance, Reserved (Acct. 931 000)	400,000.00	400,000.00	400,000.00
Designated Fund Balance	1,917,858.11	1,486,601.80	836,631.80
Ending Fund Balance, Unappropriated (Acct. 933 000)	0.00	0.00	0.00
TOTAL ENDING FUND BALANCE (ACCT. 930 000)	2,317,858.11	1,886,601.80	1,236,631.80
REVENUES & OTHER FINANCING SOURCES			
100 Transfers-in	0.00	0.00	0.00
<b>Local Sources</b> 210 Taxes	1,880,314.64	1,912,222.75	1,821,956.00
240 Payments for Services	0.00	0.00	0.00
260 Non-Capital Sales	934.19	377.35	0.00
270 School Activity Income	14,824.82	13,065.24	10,000.00
280 Interest on Investments	18,313.51	12,788.71	12,000.00
290 Other Revenue, Local Sources	67,924.99	69,642.06	65,500.00
Subtotal Local Sources	1,982,312.15	2,008,096.11	1,909,456.00
<b>Other School Districts Within Wisconsin</b> 310 Transit of Aids	0.00	0.00	0.00
340 Payments for Services	209,501.85	215,568.60	250,000.00
380 Medical Service Reimbursements	0.00	0.00	0.00
390 Other Inter-district, Within Wisconsin	0.00	0.00	0.00
Subtotal Other School Districts within Wisconsin	209,501.85	215,568.60	250,000.00
<b>Other School Districts Outside Wisconsin</b> 440 Payments for Services	0.00	0.00	0.00
490 Other Inter-district, Outside Wisconsin	0.00	0.00	0.00
Subtotal Other School Districts Outside Wisconsin	0.00	0.00	0.00
Intermediate Sources 510 Transit of Aids	118,404.48	100,177.66	83,458.00
530 Payments for Services from CCDEB	0.00	0.00	0.00
540 Payments for Services from CESA	0.00	0.00	0.00
580 Medical Services Reimbursement	0.00	0.00	0.00
590 Other Intermediate Sources	0.00	31,636.48	32,000.00
Subtotal Intermediate Sources	118,404.48	131,814.14	115,458.00
<b>State Sources</b> 610 State Aid Categorical	95,829.00	95,907.50	93,000.00
620 State Aid General	6,502,680.00	6,842,264.00	7,362,420.00
630 DPI Special Project Grants	750.00	0.00	0.00
640 Payments for Services	0.00	0.00	0.00
650 Student Achievement Guarantee in Education (SAGE Grant)	264,142.03	303,428.17	300,000.00
660 Other State Revenue Through Local Units	0.00	0.00	0.00
690 Other Revenue	1,807.62	2,162.00	1,904.00
Subtotal State Sources	6,865,208.65	7,243,761.67	7,757,324.00

GENERAL FUND (FUND 10)	Audited 2008-2009	Unaudited 2009-10	Budget 2010-2011
Federal Sources	836,063.00	382,431.00	0.00
710 Transit of Aids 720 Impact Aid	0.00	0.00	0.00
*			
730 DPI Special Project Grants	2,659.50	3,366.55	0.00
750 IASA Grants	281,003.14	385,101.83	359,293.00
760 JTPA	0.00	0.00	0.00
770 Other Federal Revenue Through Local Units	0.00	0.00	0.00
780 Other Federal Revenue Through State	0.00	0.00	0.00
790 Other Federal Revenue - Direct	0.00	0.00	0.00
Subtotal Federal Sources	1,119,725.64	770,899.38	359,293.00
Other Financing Sources	0.00	0.00	0.00
850 Reorganization Settlement 860 Compensation, Fixed Assets	1,714.00	0.00	0.00
870 Long-Term Obligations	0.00	0.00	0.00
Subtotal Other Financing Sources	1,714.00	0.00	0.00
Other Revenues	9,159.97	0.00	0.00
960 Adjustments	9,139.97	0.00	0.00
970 Refund of Disbursement	20,955.90	16,926.66	10,000.00
980 Medical Service Reimbursement	0.00	0.00	0.00
990 Miscellaneous	0.00	0.00	0.00
Subtotal Other Revenues	30,115.87	16,926.66	10,000.00
TOTAL REVENUES & OTHER FINANCING SOURCES	10,326,982.64	10,387,066.56	10,401,531.00
EXPENDITURES & OTHER FINANCING USES			
Instruction	1,843,051.75	2,117,936.97	2,073,447.00
110 000 Undifferentiated Curriculum			
120 000 Regular Curriculum	2,256,298.92	2,386,417.81	2,374,813.00
130 000 Vocational Curriculum	322,592.44	300,907.42	284,515.00
140 000 Physical Curriculum	292,670.99	281,482.08	297,802.00
160 000 Co-Curricular Activities	157,584.89	146,839.62	145,865.00
170 000 Other Special Needs	1,717.56	78,715.01	84,764.00
Subtotal Instruction	4,873,916.55	5,312,298.91	5,261,206.00
Support Sources	275,746.13	253,259.37	266,913.00
210 000 Pupil Services	420 022 25	445.079.95	410 021 00
220 000 Instructional Staff Services 230 000 General Administration	439,023.25	445,978.85	418,831.00
	308,754.52	350,507.99	353,436.00
240 000 School Building Administration	605,422.08	621,583.56	644,968.00
250 000 Business Administration	1,852,806.38	1,838,027.50	1,883,385.00
260 000 Central Services	214,697.06	295,796.39	315,697.00
270 000 Insurance & Judgments	87,256.77	100,250.61	122,836.00
280 000 Debt Services	141,161.91	54,432.56	4,000.00
290 000 Other Support Services	120,772.30	107,306.64	135,407.00
Subtotal Support Sources	4,045,640.40	4,067,143.47	4,145,473.00
Non-Program Transactions	986,005.70	991,538.16	1,004,208.00
410 000 Inter-fund Transfers 430 000 Instructional Service Payments	406,473.44	447,342.33	640,614.00
490 000 Other Non-Program Transactions	0.00	0.00	0.00
Subtotal Non-Program Transactions	1,392,479.14	1,438,880.49	1,644,822.00
TOTAL EXPENDITURES & OTHER FINANCING USES	10,312,036.09	10,818,322.87	11,044,822.00

SPECIAL PROJECT FUNDS (FUND 27)	Audited 2008-2009	Unaudited 2009-10	Budget 2010-2011
900 000 Beginning Fund Balance	393,335.28	391,427.13	393,284.26
900 000 Ending Fund Balance	391,427.13	393,284.26	393,284.26
TOTAL REVENUES & OTHER FINANCING SOURCES	1,626,292.47	1,786,721.62	1,715,369.00
100 000 Instruction	1,334,865.71	1,473,661.16	1,424,869.00
200 000 Support Services	226,549.32	255,838.33	235,000.00
400 000 Non-Program Transactions	66,785.59	55,365.00	55,500.00
TOTAL EXPENDITURES & OTHER FINANCING USES	1,628,200.62	1,784,864.49	1,715,369.00

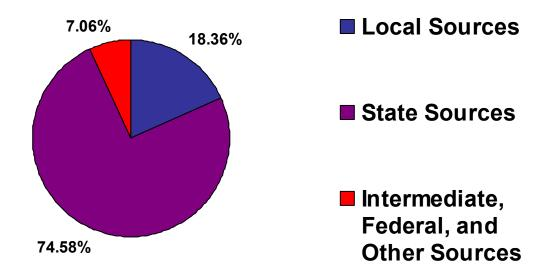
DEBT SERVICE FUND (FUNDS 38, 39)	Audited 2007-2008	Unaudited 2008-2009	Budget 2009-2010
900 000 Beginning Fund Balance	23,078.88	22,297.24	66,941.86
900 000 ENDING FUND BALANCES	22,297.24	66,941.86	48,523.86
TOTAL REVENUES & OTHER FINANCING SOURCES	2,017,894.66	502,655.34	495,800.00
281 000 Long-Term Capital Debt	732,210.00	444,477.02	514,218.00
282 000 Refinancing	1,286,466.30	13,533.70	0.00
283 000 Operational Debt	0.00	0.00	0.00
285 000 Post Employment Benefit Debt	0.00	0.00	
289 000 Other Long-Term General Obligation Debt	0.00	0.00	0.00
400 000 Non-Program Transactions	0.00	0.00	
TOTAL EXPENDITURES & OTHER FINANCING USES	2,018,676.30	458,010.72	514,218.00
842 000 INDEBTEDNESS, END OF YEAR	4,080,222.74	3,730,064.32	3,352,932.24

CAPITAL PROJECTS FUND (FUNDS 41, 48, 49)	Audited 2007-2008	Unaudited 2008-2009	Budget 2009-2010
900 000 Beginning Fund Balance	353,169.03	2,148,404.54	436,397.76
900 000 Ending Fund Balance	2,148,404.54	436,397.76	306,817.30
TOTAL REVENUES & OTHER FINANCING SOURCES	2,553,437.57	31,393.97	6,000.00
100 000 Instructional Services	0.00	0.00	0.00
200 000 Support Services	758,202.06	1,743,400.75	135,580.46
300 000 Community Services	0.00	0.00	0.00
400 000 Non-Program Transactions	0.00	0.00	0.00
TOTAL EXPENDITURES & OTHER FINANCING USES	758,202.06	1,743,400.75	135,580.46

FOOD SERVICE FUND (FUND 50)	Audited 2007-2008	Unaudited 2008-2009	Budget 2009-2010
900 000 Beginning Fund Balance	189,404.10	257,282.43	257,282.43
900 000 ENDING FUND BALANCE	257,282.43	257,282.43	268,342.43
TOTAL REVENUES & OTHER FINANCING SOURCES	468,512.60	0.00	483,500.00
200 000 Support Services	400,634.27	0.00	472,440.00
400 000 Non-Program Transactions	0.00	0.00	0.00
TOTAL EXPENDITURES & OTHER FINANCING USES	400,634.27	0.00	472,440.00

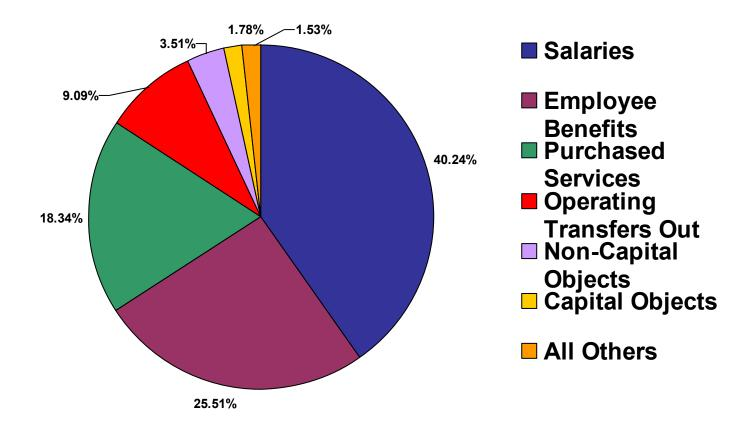
COMMUNITY SERVICE FUND (FUND 80)	Audited 2007-2008	Unaudited 2008-2009	Budget 2009-2010
900 000 Beginning Fund Balance	56,288.15	56,421.31	67,848.79
900 000 ENDING FUND BALANCE	56,421.31	67,848.79	75,207.79
TOTAL REVENUES & OTHER FINANCING SOURCES	32,808.85	34,375.85	35,000.00
200 000 Support Services	0.00	0.00	0.00
300 000 Community Services	32,675.69	22,948.37	27,641.00
400 000 Non-Program Transactions	0.00	0.00	0.00
TOTAL EXPENDITURES & OTHER FINANCING USES	32,675.69	22,948.37	27,641.00

# FUND 10 BUDGETED REVENUE – 2010-11



DO	<u>OLLARS</u>	<u>PERCENT</u>
LOCAL SOURCES\$1,9	909,456.00 OI	R 18.36%
STATE SOURCES\$7,7	757,324.00 OF	R 74.58%
INTERMEDIATE, FEDERAL AND THER SOURCES	<u>734,751.00</u> OF	R <u>7.06%</u>
TOTAL 10,4	401,531.00 Ol	R 100.00%

# FUND 10 BUDGETED EXPENDITURES – 2010-11



	DOLLARS		PERCENT
SALARIES	\$ 4,446,834.00	OR	40.24%
EMPLOYEE BENEFITS	\$ 2,819,695.00	OR	25.51%
PURCHASED SERVICES	\$ 2,026,263.00	OR	18.34%
OPERATING TRANSFERS OUT	\$ 1,004,208.00	OR	9.09%
NON-CAPITAL OBJECTS	\$ 388,318.00	OR	3.51%
CAPITAL OBJECTS	\$ 196,682.00	OR	1.78%
DEBT RETIREMENT	\$ 4,000.00	OR	.04%
INSURANCE	\$ 122,836.00	OR	1.11%
OTHER OBJECTS	<u>\$ 42,665.00</u>	OR	.38%
TOTAL	\$11,051,501.00	OR	100.00%

### **DISTRICT GROWTH**

1999 198,802,996 + 13,151,020 +	7.08
2000 214,452,081 + 15,649,085 +	7.87
2001 237,901,412 + 23,449,331 +1	0.93
2002 242,909,701 + 5,008,289 +	2.11
2003 247,629,809 + 4,720,108 +	1.94
2004 251,669,523 + 4,039,714 +	1.63
2005 256,635,922 + 4,966,399 +	1.97
2006 273,787,862 + 17,151,870 +	6.27
2007 288,079,511 + 14,291,649 + 5	5.22
2008 303,876,897 + 15,797,386 + 5	5.48
2009 306,095,490 + 2,218,593 +	.73

#### ACTUAL DISTRICT CERTIFICATION OF EQUALIZED VALUATION USED TO SET THE TAX LEVY WILL BE RECEIVED BY OCTOBER 15, 2010.

YEAR	TAX LEVY	MILL RATE	% LEVY INCREASE
2001	2,485,194	10.446	- 1.80
2002	2,569,245	10.577	+ 3.38
2003	2,671,472	10.79	+ 3.98
2004	2,285,614	9.08	- 15.85
2005	1,972,289	7.69	- 13.71
2006	2,114,497	7.72	+ 6.73
2007	2,618,357	9.09	+23.83
2008	2,609,216	8.59	35
2009	2,434,580	7.95	-6.69
2010(Projected)	\$2,339,360	7.64	-3.91


\*Unknown Factors
3<sup>rd</sup> Friday Enrollment;
Certified Equalized Valuation;
State Equalization Aid Estimate Due 10/15/2010

# **DEBT SERVICE SCHEDULE**

YEAR PAYABLE	<b>PRINCIPAL</b>	<u>INTEREST</u>	TOTAL
2010-11	377,132.08	137,083.99	514,216.07
2011-12	393,066.71	121,149.37	514,216.08
2012-13	409,865.53	104,350.55	514,216.08
2013-14	390,000.00	86,931.26	476,931.26
2014-15	405,000.00	75,231.26	480,231.26
2015-16	415,000.00	62,068.76	477,068.76
2016-17	430,000.00	48,062.50	478,062.50
2017-18	445,000.00	33,012.50	478,012.50
2018-19	465,000.00	17,437.50	482,437.50
Net Cost	\$ 4,030,000.00	\$843,377.73	\$4,873,377.73

The final principal and interest payment on the 2000 Maintenance Referendum was made in 2009-2010. The payments on the debt schedule are the result of new borrowing in 2008 of \$1,300,000.00 from the State Trust Fund to pay the Teacher Retirement Unfunded Liability and the sale of bonds totaling \$2,550,000.00 to fund the HVAC and roofing renovations during the summer of 2009.







# DISTRICT IMPROVEMENTS AS A RESULT OF REFERENDUM APPROVAL

As a result of the approval of a \$2.55 million referendum on September 9, 2008 by the electors of the Colby School District, several important building maintenance and cost-savings measures have been addressed:

#### Increasing energy efficiency in our schools by:

Replacement of highly inefficient steam boilers (CHS) and aging and inefficient gas boilers (CHS and Colby Elementary School)

Addressing HVAC and lighting with upgraded controls and occupancy sensors in all Schools

Resurfacing/re-insulating roofs at CHS and Colby Elementary School Replacement of the domestic hot water system in all buildings

#### Increasing safety and controlling access to our schools by:

Added security cameras, entrance door controls, and motion detectors at all schools Fire alarm upgrades at CHS and Colby Elementary School Upgrading the PA systems at Colby Elementary School and CHS

#### <u>Renovating instructional space:</u> Remodeling one CHS science room and repairing water fixtures in all CHS science areas

### **Refinancing Long-Term Debt As a Result of Referendum Approval**

Because our District's electors approved a referendum question on September 9, 2008 addressing longterm debt, the Colby School District has paid its outstanding Prior Service Unfunded Liability debt of \$1.3 million and refinanced the obligation through a State Trust Fund Loan at considerable savings in interest in the next five years.



